



Presentation to CTC Learning Collaborative October 24, 2019



# Rhode Island's state-wide Health Information Exchange (HIE)



## Be your own healthcare advocate



#### Patients Decide to Enroll...





More than 530,000 Rhode **Islanders enrolled** 



3

#### **SIGN UP** for CurrentCare

One, two, three, then add a designee!

CurrentCare is a free service that keeps all of your health records in one place. Save time, money and discomfort from unnecessary x-rays or lab tests, because this information is already in CurrentCare.



Take control of your own healthcare record with CurrentCare for Me. Access your record online 24/7, keep track of your meds, lab tests and more.



#### **GET** Peace of Mind

- · You can track your own health information and healthcare online 24/7 from anywhere
- · Avoid prescription errors and repeat tests

#### Designee

Rhode Island Quality Institute

When you sign up for CurrentCare for Me, you can easily designate access to your health record to someone else on your behalf. Just go to: CurrentCareRLorg/Designee and sign up today!









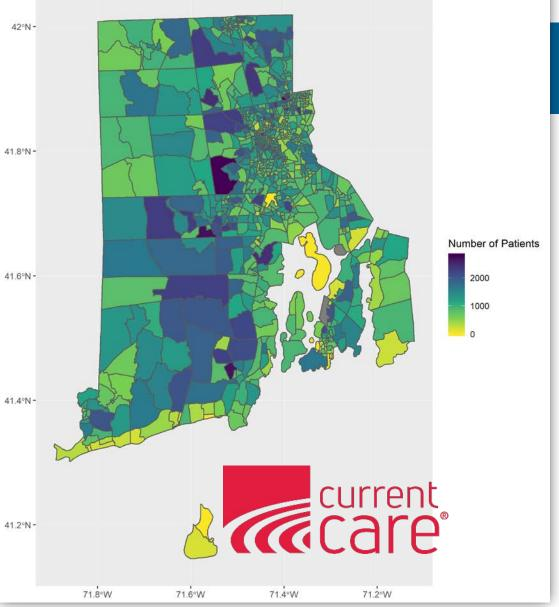




#### RIQI Hosts Rhode Island's Statewide HIE

- 525,000 patients have enrolled about half the state
- Receives clinical data from 521 sites, including all hospitals in the state
- Provider and patient web portals for record lookup
- Integrations at major healthcare systems call up record automatically within Electronic Health Record (EHR)
- We are a non-profit with the mission of improving healthcare in the state of RI and beyond

Health Information Exchange Patients in Rhode Island





## Where does the data come from?



• Over 520 data sources from:

- Hospital Admissions, Discharges, and Transfers (ADTs)
- Labs
- Imaging facilities
- Pharmacies
- Pharmacy benefit managers
- Providers' EHRs
- Urgent Care Facilities
- Skilled Nursing Facilities
- Rhode Island Emergency Medical Services
- www.currentcareri.org/guidebook

linical Data	Enco	unter Docun	nents	ADTs+		Encou	nter Data		Те	sts/Result	S
Hospital Systems & Facilities	Clinical Summary	Discharge CoC	Discharge Summary		Allergies	Meds	Diagnoses	Problem List	Labs	Imaging	EKG Imaging
LIFESPAN											
Rhode Island Hospital (RIH) (excluding BH units)	✓	✓		✓	✓	✓	✓	✓	✓	✓	
Hasbro Children's Hospital	✓	✓		✓	✓	✓	<ul> <li>✓</li> </ul>	✓	✓	✓	
The Miriam Hospital (TMH)	√	✓		✓	✓	✓	✓	✓	✓	✓	
Newport Hospital (NPH)	✓	✓		✓	✓	✓	✓	✓	✓	✓	
Lifespan Labs				////					√		
Ambulatory Practices - See Pages 8-11	✓				✓	✓	✓	✓			
Gateway Health Center - Part 2 Data	🗸 Thru 2017				🗸 Thru 2017	🗸 Thru 2017	🗸 Thru 2017	🗸 Thru 2017			
CARE NEW ENGLAND											
Kent Hospital (excluding BH units)				✓	✓		✓	✓	✓		✓
Women & Infants (WIH)	✓			✓	✓	✓	<ul> <li>✓</li> </ul>	✓	✓		✓
Butler Hospital - Part 2 Data	🗸 Thru 2016				🗸 Thru 2016	🗸 Thru 2016	✓ Thru 2016	🗸 Thru 2016			
Ambulatory Practices - See Pages 8-11	√			////	✓	✓	✓	✓			
The Providence Center - Part 2 Data	🗸 Thru 2017				🗸 Thru 2017	🗸 Thru 2017	🗸 Thru 2017	🗸 Thru 2017			
CHARTERCARE											
Our Lady of Fatima Hospital	✓		✓	✓	✓	✓	✓	✓	✓	✓	
Roger Williams Medical Center (RWMC)	✓		✓	✓	✓	✓	<ul> <li>✓</li> </ul>	✓	✓	✓	
Ambulatory Practices - See Pages 8-11	✓			[]]]	✓	✓	✓	✓			
LANDMARK MEDICAL							-				
Landmark Medical Center (LMC)			NEW!	✓	✓		✓	✓	✓		
Rehab Hospital of RI (RHRI)			NEW!	✓	✓		✓	✓	✓		
YALE NEW HAVEN HEALTH											
L & M Hospital				✓	✓		<b>√</b>	✓			
Westerly Hospital				✓	✓		✓ ✓	✓	✓		
Yale New Haven Hospital											
SOUTH COUNTY HOSPITAL											
South County Hospital (SCH)	✓			✓	✓	✓	✓	✓	✓		
Ambulatory Practices - See Pages 8-11	✓	//////		////	✓	✓	<ul> <li>✓</li> </ul>	✓	//////	/////	/////
VA MEDICAL CENTER											
VA Medical Center	✓				✓	✓	✓	✓	🗸 Docs Tab	🗸 Docs Tab	
Outpatient Clinics	✓	//////	(//////	////	✓	√	✓	✓	✓ Docs Tab	✓ Docs Tab	/////

inical Data	Enco	unter Docu	ments	ADTs⁺		Encount	ter Data		Т	ests/Resul	ts
Other Data Sources (Independent Facilities)	Clinical Summary	Discharge CoC	Discharge Summary		Allergies	Meds	Diagnoses	Problem List	Labs	Imaging	EKG Imaging
URGENT CARE											
Armistice Urgent Care Center	✓	/////	[]]]]]		✓	✓	✓	✓			/////
CVS Minute Clinics (8 sites)	✓				✓	✓	✓	✓			////
Providence Community Health Centers Express	✓				✓	✓	✓	✓	/////		////
IMAGING											
Advanced Radiology	/////	X/////			//////	X//////	//////	X//////	/////	<b>v</b>	/////
Coastal Imaging										<b>v</b>	////
Open MRI of New England										<ul> <li>✓</li> </ul>	////
Rhode Island Medical Imaging					//////					✓	////
XRA Medical Imaging										✓	
LABS											
Coastal Medical (labs)			[]/]/]		//////	X//////	//////	X//////	~	/////	[]/]]
Dominion Diagnostics									✓		////
East Side Clinical labs									✓		[////
RI Department of Health (DOH)									NEW!		
Quest Diagnostics									✓		
SKILLED NURSING FACILITIES									-		
Genesis HealthCare	✓			✓	✓	✓	✓	✓	/////	X/////	
Health Concepts											
AMBULANCE VISITS											
RI EMS - All Ambulance Companies	NEW!			NEW!	NEW!			\/////		X/////	
Hashes indicate that data type is not applicable for the sour	ce Empty	r cell indicates that d	ata from this source is	s not currently availa	ble + ADT = Notifica	ition of ED/Inpatient A	dmission, Discharge	and Transfers			
SKILLED NURSING FACILITIES > Expande	d				Medica	tion Data So	ources				
	u						Dharman	v Renefit Mana	nore		

#### **Genesis HealthCare**


Coventry Skilled Nursing & Rehab Grand Islander Center Grandview Center Greenville Center Skilled Nursing & Rehab Greenwood Center Kent Regency Pawtucket Center Skilled Nursing & Rehab South County Nursing & Rehab Center Warren Center Skilled Nursing & Rehab

Pharmacies	Pharmacy Benefit Managers (SureScripts)	Providers/Hospitals
Any Prescriptions from:	Prescriptions at any pharmacy through:	Medications as noted by partici- pating provider organizations
CVS	CVS Caremark (CMX)	
Rite Aid	Express Scripts (ESII)	See Pages 4-11 for a list of provider and hospital
Walgreens	Optum Rx (ORX)	organizations sending
	Prime BCBSRI	Clinical Summary data
splays as "Date Dispensed"	Displays as "Date Dispensed"	Displays as "Date Started"

6



#### Who Has Access to the Data?





### CurrentCare Viewer Landing Page

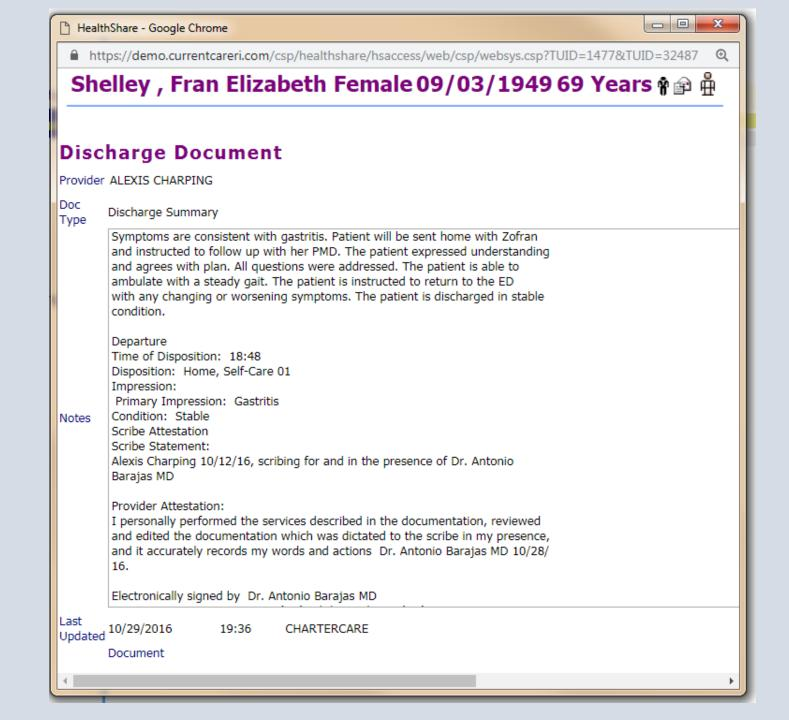
Patient Search	Summary Report	Part 2 Histor	У	Kno	wledge Ce	nter		Logout
Shell	ley, Fran	Female		09	9/03/19	49	6	9 Years
÷	ey, Fran CurrentCare Guidebool Enc Aguide to patient information available in CurrentCare							
Encounters	Eng Aguide to patient information available							
Clinical Documents		Facility			Care	Encounter	Insurance	Reason for Visit
Discharge Documents	Start CurrentCareRLorg	i donicy	Department	Location	Providers	Number		
EMS Documents	11/01/20		RIEMS	EMS		358046		
Allergies & Alerts	07:39	all a	KILI'IJ	LHJ		550040		
Directives								12/22/2016TelephoneHallett
Conditions		222 C	U-llath Cantan					Center for Diabetes and Endocrinology900 Warren
Medications	12/22/2016	Inside 2	Hallett Center for Diabetes		2	LIFESPAN5860864DEMC	)	AveEast Providence, RI 02914-1430401-444-
Lab Results	00:00	What is Currentuate 6 ctinical Data 10	and Endocrinology		1001			8344Tessier, Christopher M, MD900 Warren AvenueSuite
Diagnostic Imaging	BENEFITS	Primary Care 11 Specialists 11						302East Providence, RI 02914401-444-8344401-
EKG Imaging	<ul> <li>Improve parents</li> <li>Save staft time</li> <li>Save staft time</li> <li>Increase care coordination</li> <li>Increase care coordination</li> <li>Helps meet value-based programs</li> <li>Based value-based programs</li> </ul>	ande Taland mailing Institute						444-7870 (Fax)
Patient Surveys	10/12/2016 16:58	ncy CHARTERCARE	CHARTERCARE	ERA	A	CHARTERDEMO5604560	)	ABD PAIN N/V
Vital Signs	10.50							



## Discharge Documents - Summary

- Discharge Summary Encounter specific
- Opens in new window
- Shows discharge disposition

Patient Search	Summary Report	Part 2 History	Knowledge C	Knowledge Center		
	Shelley , Fran Elizabeth	Female	•	09/03/1949		
Đ						
Encounters	Discharge Documents					
Clinical Documents	🖶 🗖 Document	Provider Doc Type	Source	Last Updated		
Discharge Documents	Discharge Summary - Roger Williams ER Visit - 10/28/2016	ALEXIS CHARPING Discharge Summary	CHARTERCARE	10/28/2016 18:49		
EMS Documents	Continuity of Care (CoC)	Discharge CoC	LIFESPAN	06/06/2015 00:00		





### Medication Data Sources



#### **Medication Data Sources**

Pharmacies	Pharmacy Benefit Managers (SureScripts)	Providers/Hospitals
Any Prescriptions from:	Prescriptions at any pharmacy through:	Medications as noted by partici- pating provider organizations
CVS	CVS Caremark (CMX)	Con Denne 4 11 few a list
Rite Aid	Express Scripts (ESI1)	See Pages 4-11 for a list of provider and hospital
Walgreens	Optum Rx (ORX)	organizations sending Clinical Summary data
	Prime BCBSRI	Cillical Sullinary Uata
Displays as "Date Dispensed"	Displays as "Date Dispensed"	Displays as "Date Started"

www.currentcareri.org/guidebook



### Medications

Patient Search	Summary Report	Part 2 History		Кло	wledge Cent	ter	RI	PDMP	Logout
	Shelley , Fran	Female 09/03	/1949				69 Years		የጮ≞
Encounters	Medications From Last	90 Days							
Clinical Documents	@EItem	Directions	Qty Dispensed	Duration	Status	Source	Prescribed By	Date Started	Date Dispens
	ACCUPRIL 40 MG	TAKE 1 TABLET DAILY	30	30 Days	Executed	RITEAID	ALBERT PUERINI		07/14/2013
Discharge Documents	ACCUPRIL 40MG			32 days	Inactive	Family Health and Sports Medicine		07/13/2013 00:00	
EMS Documents	VICODIN 5/500 MG	TAKE 1 TABLET BY MOUTH EVERY 6	30	15 Days	Executed	RITEAID	ALTAF GIRACH		07/17/2013
Allergies	Medications From 91 to	365 Days							
Directives	@Item	Directions	Qty Dispensed	Duration	Status	Source	Prescribed By	Date Started	Date Dispens
Conditions	ACETAMINOPHEN 500 MG			31 days	Inactive	Family Health and Sports Medicine		05/11/2013 00:00	
Medications	ACETAMINOPHEN 500 MG	TAKE 2 TABLETS BY MOUTH EVERY	100	30 Days	Executed	RITEAID	ALBERT PUERINI		05/12/2013
Lab Results	Medications From 366+	Days							
Diagnostic Imaging	@EItem	Directions	Qty Dispensed	Duration	Status	Source	Prescribed By	Date Started	Date Dispens
EKG Imaging	LOTENSIN 40 MG TABLET				In Progress	Cumberland Primary Care		08/09/2011 00:00	
Patient Surveys	LOVESTATIN 20 MG			32 days	Inactive	Family Health and Sports Medicine		08/03/2011 00:00	
	LOTENSIN 40 MG	TAKE 1 TABLET DAILY		30 Days	Executed	RITEAID	ALTAF GIRACH		08/09/2011
	LOVASTATIN 20 MG	TAKE 1 TABLET DAILY		30 Days	Executed	RITEAID	ALBERT PUERINI		08/03/2011
	AMOXICILLIN 875 MG	TAKE 1 TABLET BY MOUTH EVERY 1		10 Days	Executed	RITEAID	JEAN MCSMITH		09/15/2011
	Incomplete Medication	Records (one or more fie	elds miss	ing)					
	<b>I</b> tem	Directions	Qty Dispensed	Duration	Status	Source	Prescribed By	Date Started	Date Dispense
Г	Vaccinations		_						
	Gartem	Date Administered Status	Order	ed By					

# Development of Care Management Alerts & Dashboards



#### HIE Products & Services

**RIQI** Business Services make patient data available on a full or partial patient panel, whether or not a patient is **Care Management** enrolled in CurrentCare Alerts & Dashboards **Care Management Dashboards** Real-time view of patients in hospital **Care Management** Alerts Real time Hospital and ED notifications for patient panel



#### Alerts- Direct Email Alerts for Admissions, Discharges and Transfers

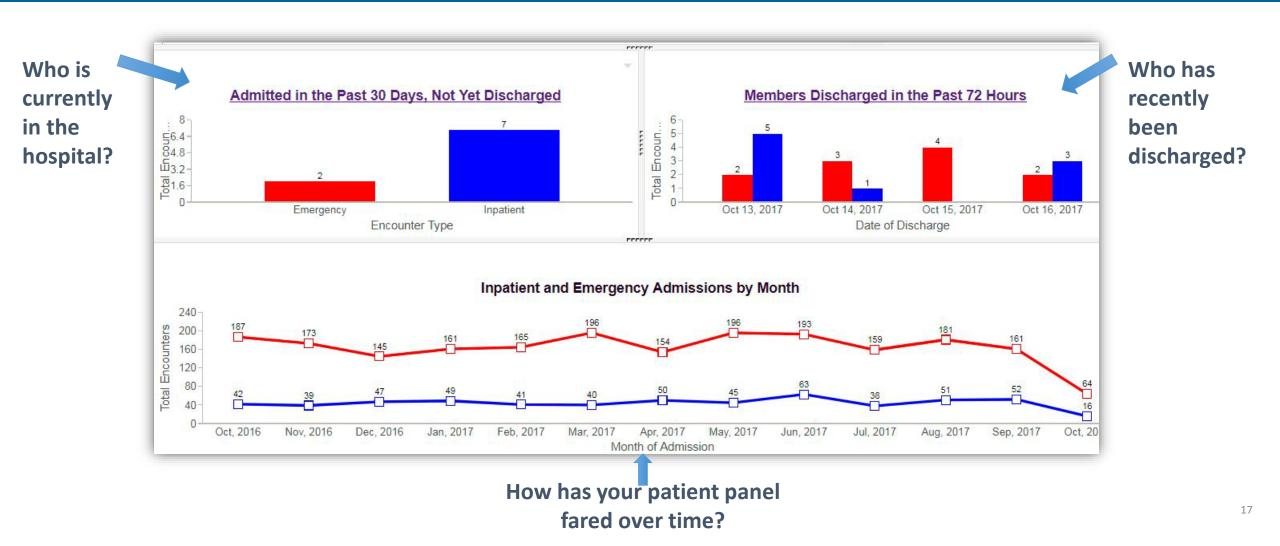
Features available in Alerts only:

- Alerts received for Emergency Medical Services (Ambulance) encounters
- Continuity of Care (CoC) Document for discharges from Lifespan facilities
- **Diagnoses** related to the encounter
- Potential Overdose Flag based on keywords in the Reason for Visit and/or Diagnoses
- Expired Flag for patients who passed away at the facility

struct and the state of the second				
The following patient has been discharged from The Miriam Hospital Emergency Depa the patient panel(s) below:	rtment and i	s being	followed	f
MyPanel				
Name: FIRSTNAME LAST				
CurrentCare ID: 123456				
Date of Birth: 01/01/1970				
Age: 48 years old				
Gender: Female				
Address: 1 Test Lane,Providence,RI 02908				
Phone: 4015555555				
Primary Care Provider: Physician Name				
Referring Clinician: Physician Name				
Admitting Clinician: Physician Name				
Attending Clinician: Physician Name				
Visit Start Date: 10/25/2018 08:00:00				
Visit End Date: 10/25/2018 09:08:00				
MRN: 00b0000-1234				
Visit Number: 12345689				
Discharge Disposition: 03				
Discharge Location: St. Elizabeth's				
Patient Class: Emergency Department				
Reason for Visit: fatigue				
Diagnosis/Diagnoses:				
J18.9 Pneumonia, unspecified organism				
H10.9 Conjunctivitis of right eye, unspecified conjunctivitis type				



### Main Dashboard answers three questions:





### Dashboard Features – Patient Details

**Patient Drilldown Report:** Each patient encounter is displayed as a row and includes information documented at the hospital or skilled nursing facility

Report 1 - 44 c	out of 44 reco	ords, Page <u>1</u> of 1												
High Risk V		CurrentCare		Middle Name <b>V</b>	Last Name 🔻	Date of Birth ▼	Age 🔻	Gender <b>V</b>	Six Month ED Visits 🔻	Six Month Inpatient Visits 🔻	Charlson Comorbidity Index <b>V</b>	LACE 🔻	Phone 🔻	Street Address
	111000	Enrolled	Masako		Hillyer	1988-02-09	28	F	1	1	1 (Low)	2 (Low)	401-829-0000	7626 Rock Creel
	222000	Not Enrolled	Sherlyn		Trumble	1954-04-19	62	F	90	2	3 (Moderate)		401-651-0000	9204 Sage St.
	333000	Enrolled	Tabatha		Baeza	1944-02-12	72	F	2	3	1 (Low)	2 (Low)	401-309-0000	840 SE. Oakv pc
Yes	444000	Not Enrolled	Ettie	М	Maslowski	1964-02-11	52	F	<u>26</u>	8	7 (High)	8 (Moderate)	401-999-0000	8942 Cherry
	555000	Enrolled	Lavona		Fabela	1923-01-08	93	F	<u>1</u>	0	1 (Low)	N/A	401-523-0000	8348 Hillcres
	666000	Enrolled	Antione		Routt	1935-04-04	81	М	<u>1</u>	0	1 (Low)	N/A	401-579-0000	9552 South I
	777000	Not Enrolled	Moises		Eichler	1951-08-21	65	М	2	2	3 (Moderate)	N/A	401-263-00	
	888000	Enrolled	Paris	А	Eliason	1957-11-12	58	М	1	3	5 (High)	6 (Moderate)	401-868-00	/lore
Yes	999000	Not Enrolled	Mckinley		Stumpff	1939-11-03	76	м	<u>3</u>	1	12 (High)			olumns

**High Risk:** This custom column is available for use by your organization to identify the high risk patients within your panel. This column is viewable within the dashboard (not available in Alerts).

Six Month ED/Inpatient Visits: Count of encounters in last six months derived from Analytics on the HIE

Charlson Comorbidity Index/LACE: Calculated field based on Diagnosis History, Number of Days in Hospital, etc.



## Dashboard Features – Six Month Visits & Risk Scores

#### **Six Month ED and Inpatient Visits**

Drill down on the total to view the encounter details

#### **Charlson Comorbidity Index**

Predictor of mortality risk based on a weighted score of chronic conditions.

#### **LACE index**

Indicator of readmission risk based on: Length of stay Acuity of admission Charlson Comorbidity Index ED – 6 mos. ED visit count

Six Month ED Visits 🔻	Six Month Inpatient Visits 🔻	Charlson Comorbidity Index <b>V</b>	LACE 🔻
<u>1</u>	<u>1</u>	1 (Low)	2 (Low)
<u>90</u>	2	3 (Moderate)	N/A
2	<u>3</u>	1 (Low)	2 (Low)
26	<u>8</u>	7 (High)	8 (Moderate)
1	0	1 (Low)	N/A
1	0	1 (Low)	N/A
2	2	3 (Moderate)	N/A
1	<u>3</u>	5 (High)	6 (Moderate)
3	1	12 (High)	10 (High)

These calculations are available exclusively in the dashboard (not available in Alerts)



### Dashboard Features – Patient Details (slide 2 of 3)

	Assigned	Encounter						Discharge
Site Name	Room 🔻	Туре 🔻	Start Time 🛛 🔻	End Time 🛛 🔻	Admission Reason 🛛 🔻 🔻	Admission Type 🛛 🔻	Discharge Location 🔻	Disposition 🔻
Women and Infants Hospital		Inpatient	2016/05/02 13:51	2016/05/03 16:15	painful urination	E		1
Kent Hospital	232	Inpatient	2016/05/04 13:45	2016/05/05 16:09	alchohol withdrawal uncomplicated	I	CNE Home Care VNA	6
The Miriam Hospital	0478	Emergency	2016/05/02 12:13	2016/05/03 14:37	LOW BACK PAIN, FEVER			
Landmark Medical Center	LMC A11	Emergency	2016/05/02 05:07	2016/05/03 07:31	ABD PAIN, BACK PAIN	ER	HOME	HOME-HEALTH
Landmark Medical Center	LMC A17	Emergency	2016/05/03 22:15	2016/05/05 00:39	RASH	ER	RI Sub Acute	REHAB
Rhode Island Hospital	B604	Emergency	2016/05/03 19:46	2016/05/04 22:10	Sprain	I	RI Skilled N	HOSPICE
South County Hospital	316	Inpatient	2016/05/01 14:56	2016/05/02 17:20	STOMACH LOWER BACK PAIN	DIS IN		HOME
Rhode Island Hospital	P422	Inpatient	2016/05/04 11:12	2016/05/05 13:36	Vertigo	I		3
Grandview Center	N05	Inpatient	2016/05/03 23:56	2016/05/05 02:20	Shortness of breath	3 - Elective	VNA OF CARE NEW E	AND

More columns



### Dashboard Features- Patient Details (slide 3 of 3)

Admission Reason	Admission Type 🔻		Discharge Disposition	Referring Clinician	Provider First Name	Provider Last Name	Custom2 🔻	Custom3
painful urination	E		1		Jane		TEAMA	BCBS
alcohol withdrawal uncomplicated	1	HOME	6	GOOD	John	Testdoc	TEA M B	TUFTS
LOW BACK PAIN, FEVER			HOME					
A BD PAIN	ER			SMITH	Jane	Fakedoc	TEA M A	NONE
Rash			REHAB		John	Testdoc	TEA M B	BCBS
Sprain	3- Elective			EDDY	Jane	Fakedoc	TEA M A	
Vertigo	DIS IN	RI Skilled N	HOSPICE	DOE	Jane	Fakedoc	TEAMA	NHP
Shortness of breath		VNA OF CARE NEW ENGLAND		WILLIAMS	John	Testdoc	TEA M B	SELF PAY

Provider Name: Assigned doctor on Patient Panel submission

**Custom fields:** Allow for partners to apply Care Teams, Health Insurance type, etc.



#### Dashboard Features - Active Members Report

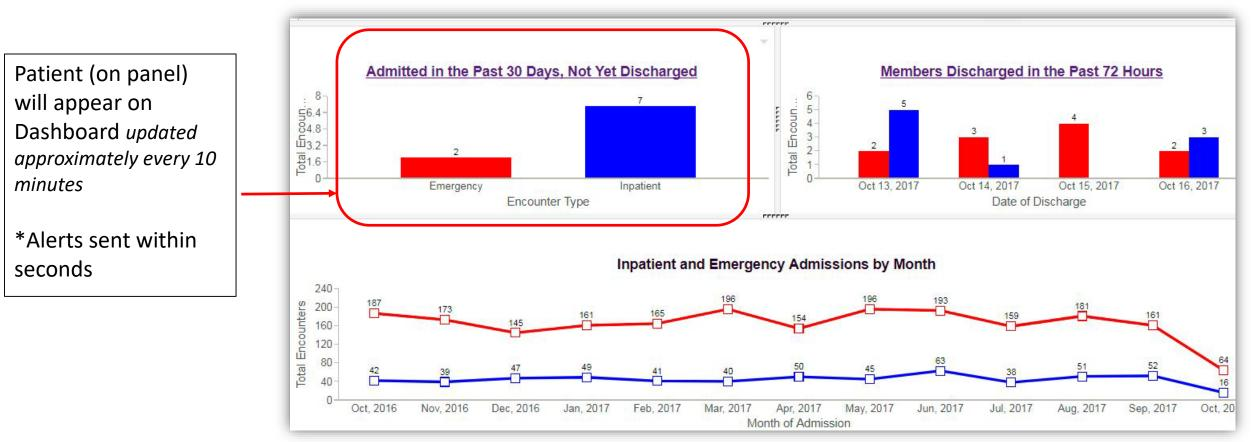
Care M	Care Management Clinical Dashboard Active Panel Members													
Report	Report													
	1 - 500 out of 1067 records, Page <u>1</u> of 3 ►  ► ►													
Activ	Active Panel Members as of June 15, 2018													
	* Asterisks next to column headings indicate information submitted by your organization.													
			U			,, 0						Charlson		
High			CurrentCare	First	Middle	Last	Date of			Six Month	Six Month	Comorbidity		
Risk *	V N	IPIID 🔻	Status 🛛 🔻	Name * 🔻	Name * 🔻	Name * 🛛 🔻	Birth * 🛛 🔻	Age 🔻	Gender 🔻	ED Visits 🔻	Inpatient Visits 🔻	Index 🛛 🔻	Phone 🛛 🔻	Address
	11	11000	Enrolled	Masako		Hillyer	1988-02-09	28	F	1	1	1 (Low)	401-829-0000	7626 Rock Cree
	22	22000	Not Enrolled	Sherlyn		Trumble	1954-04-19	62	F	<u>90</u>	2	3 (Moderate)	401-651-0000	9204 Sage St.
	33	33000	Enrolled	Tabatha		Baeza	1944-02-12	72	F	2	<u>3</u>	1 (Low)	401-309-0000	840 SE. Oakwo
Ye	es <u>4</u> 4	44000	Not Enrolled	Ettie	М	Maslowski	1964-02-11	52	F	<u>26</u>	<u>8</u>	7 (High)	401-999-0000	8942 Cherry Dr
	5	55000	Enrolled	Lavona		Fabela	1923-01-08	93	F	1	0	1 (Low)	401-523-0000	8348 Hillcrest I
	6	66000	Enrolled	Antione		Routt	1935-04-04	81	М	1	0	1 (Low)	401-579-0000	9552 South Bra
	7	77000	Not Enrolled	Moises		Eichler	1951-08-21	65	М	2	2	3 (Moderate)	401-263-0000	553 Riverview
	88	88000	Enrolled	Paris	A	Eliason	1957-11-12	58	М	1	3	5 (High)	401-868-0000	340 Redwood S
Ye	es <u>99</u>	99000	Not Enrolled	Mckinley		Stumpff	1939-11-03	76	М	<u>3</u>	1	12 (High)	401-347-0000	8737 Shady St.

**Uses/benefits:** can be used to find individual patients or assess entire population based on specific criteria (e.g. patients with high Charleston Comorbidity Index score)

Implementation and Use of Alerts & Dashboards for Improving Patient Care



• Patient admitted to an acute care hospital (or participating SNF) in RI:

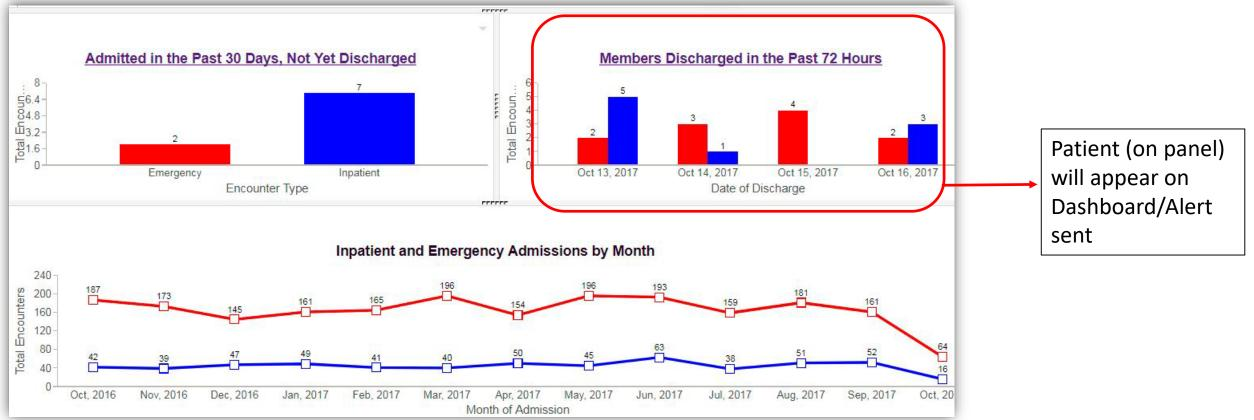




- When patient is admitted to ED/Inpatient, practice workflows vary
  - Outreach to staff at hospital for care coordination and pre-discharge planning
  - Outreach to patient via phone
  - In person visits to patient (typically only for complex care/non-engaged)
  - Preparation for post-discharge follow-up
  - *Recommended*: document information in EHR for tracking/reporting



• Patient **discharged** from an acute care hospital (or participating SNF):





- When patient is discharged from an ED/Inpatient setting most practices engage in post-discharge follow-up and care coordination
  - *Recommended*: document information in EHR for tracking/reporting
    - Include receipt of Alert information plus associated documents
  - Gather information needed for optimal care transition
    - Data available in the Care Management Alert/Dashboard (discharge disposition/location; Lifespan CoC document with Alert)
    - Data available in CurrentCare
    - Additional data needed directly from hospital source/portal
  - Outreach to patient via phone
  - Follow-up outreach to patient (telephonic/in-person appointment)



#### Using Care Management Alerts & Dashboards with the Viewer

		Report	l.								
	l l l l l l l l l l l l l l l l l l l	1-4	4 out of 44 rec	ords, Page <u>1</u> of	1						
				CurrentCare	-	-	Middle		Date of		
	H	ligh Risk	MPIID	Status		irst Na 🔀	Name	Last Name	Birth	-	Gender V
Care Management			<u>111000</u>	Enrolled		Masako		Hillyer	1988-02-09	28	F
			<u>222000</u> 333000	Not Enrolled Enrolled		herlyn abatha		Trumble Baeza	1954-04-19 1944-02-12	62 72	F
Dashboard		Yes	444000	Not Enrolled	1003	ittie	м	Maslowski	1944-02-12	52	F
		103	555000	Enrolled		avona	IVI	Fabela	1923-01-08	93	F
			666000	Enrolled	1.1	Antione		Routt	1935-04-04	81	M
			777000	Not Enrolled		Noises		Eichler	1951-08-21	65	M
			888000	Enrolled	Р	Paris	А	Eliason	1957-11-12	58	М
		Yes	<u>999000</u>	Not Enrolled		In Curre	n+Care				
			curre Car	Γ <b>ρ</b> °	•	• Me	edical R	Summaries ecord Summ ons, Lab Resu	naries (CCD	s)	
	[Home] >	[ Patie	ent Search							_	
	[Home] >	[Patie	ent Search								
current		-			Sel	lect one	or mor	e matching pa	itients. Only	select	
current	Enter any	criteria	a and click						_	select	
current		criteria	a and click					e matching pa atient Records	_	select	
current	Enter any Click <u>here</u> Last	criteria for hel	a and click lp. shelley			/iew Sele	ected Pa		_		
	Enter any Click <u>here</u> Last	criteria for he Name Name	a and click lp. shelley			/iew Sele	ected Pa entifier	atient Records	_	Ger	more than
	Enter any Click <u>here</u> Last First Middle	criteria for he Name Name	a and click lp. shelley			fiew Sele Ide ⊕5782	ected Pa entifier 210	atient Records s Name <u>Shelley, F</u>	ran Elizabe	Gen t F 19	more than der/DOB
current Care® VIEWER	Enter any Click <u>here</u> Last First Middle G	criteria for he Name Name Name	a and click lp. shelley	Search.		/iew Sele Ide	ected Pa entifier 210	atient Records	ran Elizabe	Gen t F 19	more than ader/DOB
	Enter any Click <u>here</u> Last First Middle	criteria for he Name Name Name	a and click lp. shelley	Search.		fiew Sele Ide ⊕5782	ected Pa entifier 210	atient Records s Name <u>Shelley, F</u>	ran Elizabe	Gen t F 19	more than der/DOB
current Care® VIEWER	Enter any Click <u>here</u> Last First Middle G Date of	criteria for hel Name Name Sender f Birth	a and click lp. shelley	Search.		fiew Sele Ide ⊕5782	ected Pa entifier 210	atient Records s Name <u>Shelley, F</u>	ran Elizabe	Gen t F 19	more than der/DOB
	Enter any Click <u>here</u> Last First Middle G	criteria for hel Name Name Sender f Birth	a and click lp. shelley	Search.		fiew Sele Ide ⊕5782	ected Pa entifier 210	atient Records s Name <u>Shelley, F</u>	ran Elizabe	Gen t F 19	more than der/DOB



#### Using Care Management Alerts & Dashboards with the Viewer

#### Care Management Alerts & Dashboards

For all patients on a panel submitted by a practice/organization



#### CurrentCare Viewer

Encounter data for enrolled patients from over 520 sources

Encounters Clinical Documents Discharge Documents **EMS Documents** Allergies & Alerts Directives Conditions Medications Lab Results Diagnostic Imaging EKG Imaging Patient Surveys Vital Signs



### Key data for ToC available in the CurrentCare Viewer

#### **Discharge Documents**

- Lifespan CoC
- CharterCare (Roger Williams/ Fatima)
- Landmark

#### 🕙 HealthShare - Google Chrome demo.currentcareri.com/csp/healthshare/hsaccess/web/csp/websys.csp?TUID=320&1 Shelley, Fran Female Discharge Document Provider ALEXIS CHARPING Doc Type Discharge Summary EMERGENCY ROOM VISIT NOTES PATIENT: Shelley, Fran MR #: RWHMRN PHYSICIAN: ANTONIO BARAJAS, M.D. ADM/SVC DATE: 10/12/16 ACCT #: CHARTERDEMO5604560 Report Status: Signed General Exam Limitations: no limitations Chief Complaint: Abdominal Pain Stated Complaint: ABD PAIN N/V Time Seen by MD: 17:11 Source: natient History of Present Illness Initial Comments 67 year old female presents to the ED for evaluation of epigastric cramping with nausea and vomiting onset at 0130 this morning. She denies fevers, chills , diarrhea, and constipation. She has a history of obesity, diabetes, CHF and hyperlipidemia. Allergies: Coded Alle ast Updated 10/29/2016 19:36 CHARTERCARE Document

#### **Medications**

- During Hospital encounter
- Filled at pharmacy

🖶 🗖 Item	Directions	Qty Dispensed	Duration	Status	Source	Pres
Glimepiride 4 MG TABS	twice a day		34 days	Inactive	PCHC	Cesar Mora
Amitriptyline HCl 50 MG TABS	once daily		279 days	Inactive	PCHC	Maria C Ch
Enalapril Maleate 10 MG TABS			91 days	Inactive	PCHC	Jeffrey E. I
Glimepiride 4 MG TABS	once a day		172 days	Inactive	PCHC	Cesar Mor
Ferrous Sulfate 325 (65 Fe) MG TBEC			360 days	Inactive	PCHC	Cesar Mora
MetFORMIN HCI 1000 MG TABS	twice a day		1 day	Inactive	PCHC	
MetFORMIN HCI 1000 MG TABS	twice a day		40 days	Inactive	PCHC	Cesar Mor
Accu-Chek Aviva Plus Strip	as directed			In Progress	PCHC	Cesar Mora
Simvastatin 20 MG Tablet	once daily		223 days	Inactive	PCHC	
BD Insulin Syringe Ultrafine 31G X 5/16" 1 ML Miscellaneous (not specified)			264 days	Inactive	PCHC	Cesar Mor
Contour Test Strips	Test BS 2-3 times a day		60 days	Inactive	Lifespan	

#### Test Results: Laboratory Tests and Radiology Reports

Laboratory	Results - Cun	ulative View			
Legend: * comments	available; # referen	nce ranges vary for re	sults		
Cumulative Graph		_			
Test Items	D65048058 04/13/2016 18:15	W51412599- 1 03/14/2016 11:18	1197517333 02/12/2016 08:48	D56668099 09/23/2015 17:52	D 0 2
Calcium [Mass/volume] in Serum or Plasma	9.3	9.2*	9.5"	9.5	\$
OSMOLALITY	294.4			287.6	
Carbon dioxide, total [Moles/volume] in Serum or Plasma	25	25"	22*	21	1
Chloride [Moles/volume] in Serum or Plasma	100	100"	22"	101	1
Creatinine [Mass/volume] in Serum or Plasma	0.85	0.76"	0.94"	0.94	2
Glucose [Mass/volume] in Serum or Plasma	281	120	291*	142	1
Potassium [Moles/volume] in Serum or Plasma	4.3 *	3.6*	4.3*	4.0*	4
Sodium [Moles/volume] in Serum or Plasma	141	139	140"	140	1
Urea nitrogen [Mass/volume] in Serum or Plasma	21	12"	18"	22	1
BUN/CREAT RATIO	24.7			30.9	2
ANION GAP	7				

M BONE SCAN 3 PHASE			
		Order Details	Print
rder Start Date & Time	06/26/2015 10:00	Result Date & Time	06/26/2015 10:00
rdering Provider	CONTE, JOHN	Result Status	Final
pecimen Information		Specimen ID	246760364
pecimen Collection Date & Time	06/26/2015 10:00	Performed At	Contact Lifespan Radiology for Info
pecimen Received Date & Time	06/26/2015 10:00	Age at Time of Test	65 Years
HISTORY: bilateral knee pain & med in left knee	ial swelling, question	synovitis and/or prosthe	etic loosening; -M25.561-Pain in
FECHNIQUE: Following the intraveno pool and delayed images of the hip		.8 mCi of Te-99m MDP, th:	ree-phase bone scan of the knee
COMPARISON: Pelvis x-ray from 9/11	1/2012. Bilateral knee x	-rays from 12/30/2008.	

#### FINDINGS:

They and blood pool phases are unremarkable. On delayed imaging, there is photopenia at both hips and both knees prostheses. There is mild increased activity present at both knee prostheses in a symmetric fashion. This is mos prominent at the tibial plateaus and at the patellas. There is also minimal diffuse increased activity laterally prosthesis. No other significant abnormalities are noted.

#### IMPRESSION:

Mild increased activity at both knee prostheses on delayed images only suggestive of mild prosthesis loosening. increased activity at the lateral aspect of the right hip prosthesis also likely due to slight prosthesis looser

 Signing Doctor: Richard Noto, MD
 Date Signed:2015-06-26
 12:53 FM

 Patient MRN:10010917045
 Accession Number:50758007
 D05:2015-06-26
 9:21

 D05:2015-06-26
 9:21 AM
 Exam:IMF402 MM BONE SCAN 3 PHASE



## Sample Workflow: Takeaways

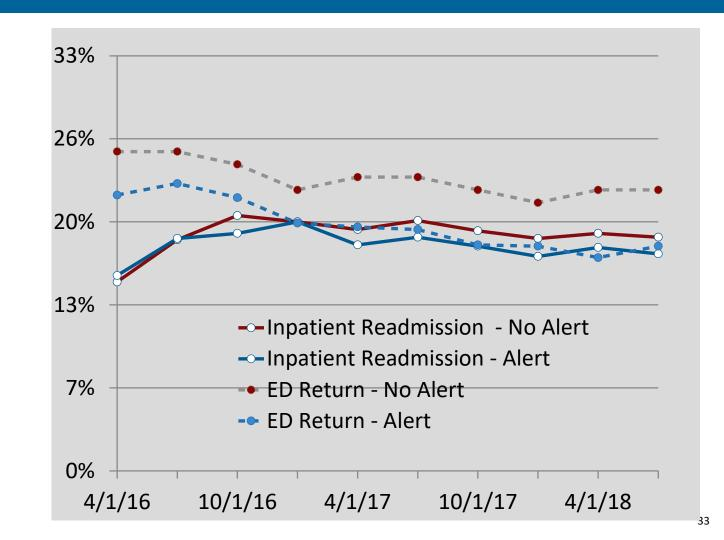
- Critical Focus: medication reconciliation
  - Important to have as much, up-to-date information as possible for review
- Benefits of using HIE Tools:
  - Timely information (particularly when follow-up is needed)
  - Fewer calls/less wasted time
  - Workflows that are more streamlined
- Opportunities for deeper patient engagement
  - Outreach is more informed and proactive
- Upcoming: Improvements to documents used in Care Transitions in RI
  - ToC Steering Committee is in planning phases

Impact of the HIE and Care Management Alerts & Dashboards



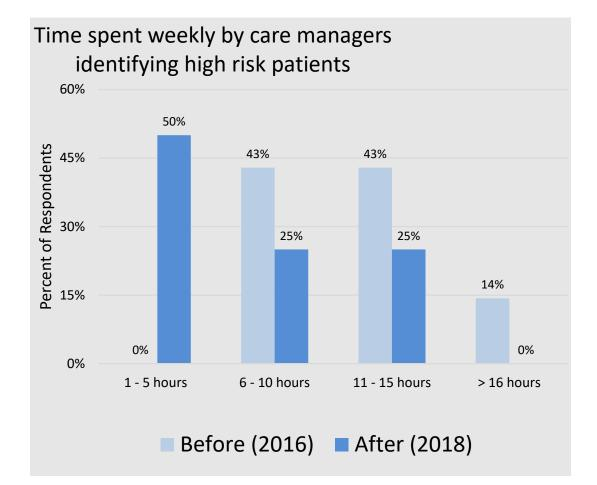
### Alerts have demonstrated a significant impact

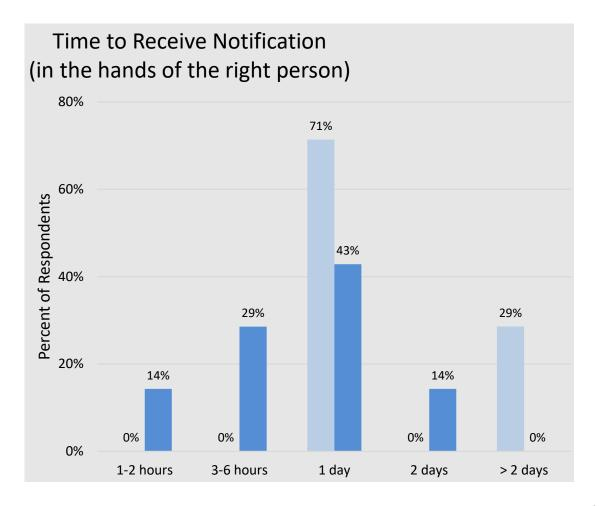
- Within 30 days of a hospital admission, patients with an alert sent see reductions of
  - Emergency Room returns (-20%)
  - Inpatient readmissions (-13%)
- Yearly effect is a reduction of
  - 980 Emergency Room visits
  - 350 Inpatient Stays per year
- Yearly savings of \$6 Million





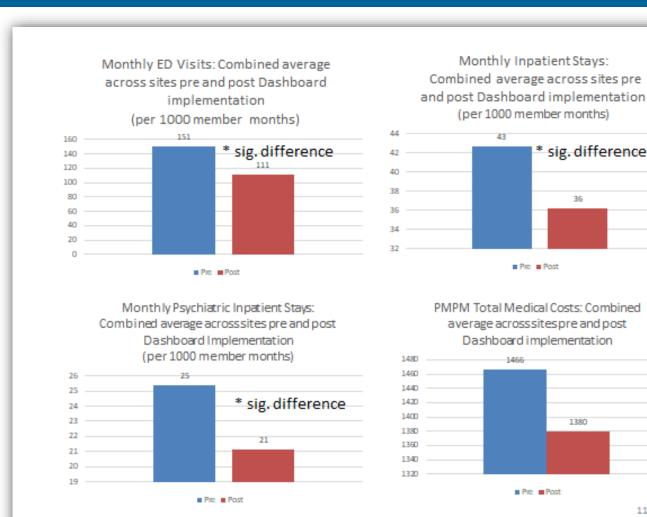
# Providers identify high-risk patients faster







# Evaluation found impact for mental health orgs



- Independent SIM-URI evaluation on Clinical Mental Health Organizations found:
  - Statistically significant impact on Monthly Emergency room visits, Inpatient Stays, Psychiatric Stays
  - Could not determine significance on Total Medical Costs

Data is sourced from Behavioral Health On-Line Database's mandated reporting by licensed Behavioral Organizations in Rhode Island



### Significant impact on 125k general population

#### Pre- and Post- Analysis of Impact of Care Management Dashboards

	Encounters in 6 months leading up to inclusion on CM panel	Encounters in 6 months following inclusion on CM panel	Effect on overall Encounter volume	Annualized Avoided Events
Emergency	45,138	44,081	-2.3%	2,407
Inpatient	17,303	16,226	-6.2%	2,122





# Testimonials (Qualitative Data)



#### **Comprehensive Community Action Program (CCAP)**

For the Nurse Care Managers on the team, our efforts are really focused on calling and reaching out to patients when they are identified so we can help prevent them from being readmitted. Armed with the information we receive from Care Management Tools, we can better assist our patients in maintaining their health and managing their comorbidities. We have gotten feedback that patients are impressed that we knew they were in the hospital and by the speed that we can connect with them – and that feels good. Also, sometimes our nurses are happy that they made the call because many patients really appreciate the outreach and feel cared about.



#### **Center for Treatment and Recovery (CTR)**

Before we had our Care Management Tools, we didn't realize how many different hospitalizations we didn't know about. If patients didn't inform us and bring us their paper work, we simply didn't know. Now we know *every single time*...Now we can always be sure to be aware...so we can verify that the dosing is correct and safe.



# Data Innovation Continues

- Emergency Department Smart Notification (EDSN)
  - Flag within the Emergency Department's Electronic Health Record
  - Based on automatic query from the ED's EHR to RIQI checking for specific criteria such as number of previous ED visits, Opioid risk
- Intelligent Overdose Flag
  - special notice inside an alert indicating a 'potential overdose'
- Know My Health platform
  - Advanced Directives, SBIRT (Screening Brief Intervention, Referral to Treatment), and other assessments
    - Working with the State of Rhode Island and the State Opioid Response
- Bidirectional information in different settings
- Looking at other types of data for predictive modeling





#### Margaret M. Menna, MBA

Senior Training & Education Specialist Mmenna@riqi.org

### Jennifer C. Cormier, MEd, RN

Senior Quality Improvement Advisor Jcormier@riqi.org