

Medicare's Annual Wellness Visits A Gateway to Quality 2019

Susan Whitaker, CPC, CPMA Senior Quality Program Coordinator Healthcentric Advisors Claire Haynes, BSN, RN Senior Director of Nursing Thundermist Health

Relevant Disclosures and Affiliations

- All persons in a position to control the content of this educational activity have disclosed no relevant financial relationships or commercial affiliations.
- No commercial support has been sought or received for this educational activity.
- This activity is supported by the Health Resources and Services Administration of the U.S.
 Department of Health and Human Services under Grant #U1QHP28737, Geriatrics Workforce
 Enhancement Program awarded to the Rhode Island Geriatric Education Center.





Disclaimer

This information was prepared as a service to the public, and is not intended to grant rights or impose obligations. This information may contain references or links to statutes, regulations, or other policy materials. The information provided is only intended to be a general summary. It is not intended to take the place of either the written law or regulations. We encourage readers to **annually** review the specific statutes, regulations, and other interpretive materials for a full and accurate statement of their contents.





Annual Wellness Visits – A Gateway to Quality

Agenda

- Annual Wellness Visit (AWV)
 Overview
- AWV components
- Deep Dive into AWV criteria
- Effective Workflow and Billing

Learning Objectives

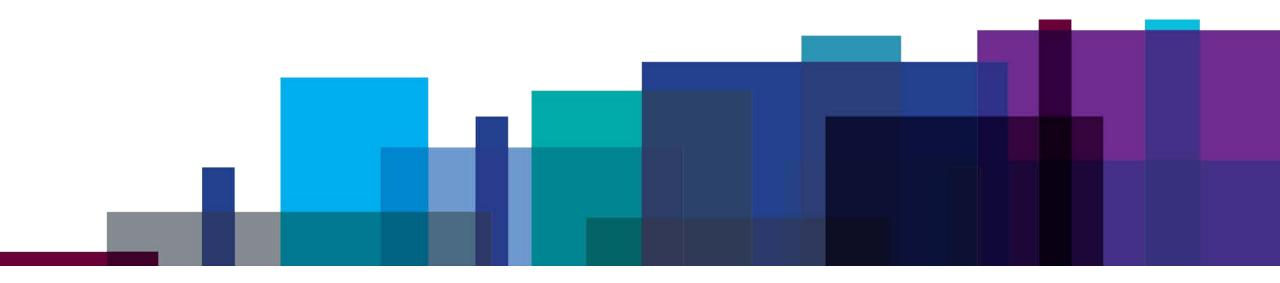
- Maximize the effectiveness of Annual Wellness Visits for patients and staff
- Increase screening services
- Understand coding and billing for Annual Wellness Visits and related services





Annual Wellness Visit

Overview









Back Story

In 2009, Medicare created annual wellness visits (AWVs). Rather than mirror an annual physical exam (CPT code 99397), AWVs were promoted as visits which focused on health assessments and screening services, even though they do contains elements of exam.





The Annual Wellness Visit is intended to keep Medicare beneficiaries healthy, or help Medicare beneficiaries become healthier, by promoting positive health habits and a healthy lifestyle.

~ A Framework for Patient-Centered Health Risk Assessments, CDC 2011







Ties in to Medicare's Quality Payment Program – Merit-Based Incentive Payment System MIPS

AWV Practice Advantages

Address screenings and preventive services:

- Depression screening
- Advanced care planning / End-of-Life Planning
- Cognitive function screening
- Counseling for obesity, smoking cessation, STDs
- Falls Risk Assessment
- Preventive services; mammography, colonoscopy and immunizations

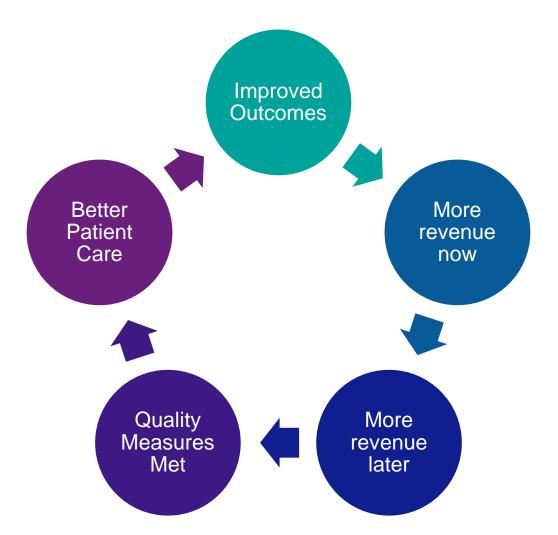






AWV Advantages to Primary Care













Medicare's Wellness Visits

RHC/ FQHC G0468

IPPE
Initial Preventive
Physical Exam

 Provided within the 1st year of Medicare eligibility

G0402

AWV Annual Wellness Visit, Initial

 Provided within the 2nd year of Medicare eligibility

G0438

AWV
Annual Wellness
Visit, subsequent

Provided annually thereafter

G0439





What does the IPPE Include?

G0402 (G0468 RHC/FQHC)

- Past, Family & Social History
- Health Risk Assessment
 - Fall Risk Assessment
 - ADL, home safety
- Exam; Height, weight, BMI, BP,hearing & visual acuity screening
 - Other as deemed necessary

- Depression screening
- Cognitive screening
- Checklist of screenings due
 - Screening Electrocardiogram (G0403)
- Review risks, furnish advice / referrals
- End of Life/ Advanced Care Planning

Assign all current diagnoses to the highest specificity.





What does the Initial AWV Include? G0438 (G0468 RHC/FQHC)

- Past, Family & Social History
- Health Risk Assessment
 - Fall Risk Assessment
- List of current providers
- Exam; Height, weight, BMI, BP
 - Other as deemed necessary
- Cognitive screening

- Depression screening
- Create a 5–10 year screening schedule, per USPSTF
- Create a list of risk factors and interventions
- Furnish advice and/or referrals
- Advanced Care Planning with patient consent





What does the subsequent AWV Include?

G0439 (G0468 RHC/FQHC)

- Review and update
 - Past, family, social history
 - Health risk assessment
 - Current provider list
- Exam; weight, blood pressure and other as deemed necessary

- Screening
 - Cognitive screening
- Update
 - Screening schedule
 - Risk factors & treatment options
- Furnish advice and counseling
- Advanced care planning







Deep Dive into AWV criteria







Past, Family & Social History

At Minimum

- Medical history
- Family history; hereditary conditions
- Social history
 - Diet/ alcohol or drug use
 - Relationships / occupation
 - Physical activity

Special Focus

 Medicare encourages clinicians to familiarize themselves with Opioid Use Disorders (OUD) and non-opioid pain therapies



CMS Roadmap to Address Opioid Addiction fact Sheet https://www.cms.gov/About-CMS/Agency-Information/Emergency/Downloads/Opioid-epidemic-roadmap.pdf







Health Risk Assessment

At Minimum

- Activities of Daily Living (ADL)
- Fall Risk
- Home safety (including elder abuse)
- Physical activity level
- Psychosocial & behavioral risks
- Self-assessment of health

Special Focus

Consider the best ways to communicate with patients who may have:

- limited English proficiency
- health literacy needs
- experiencing or has experienced issues with food insecurity, isolation, transportation, housing, etc.
- disabilities

Coding tip: Assign ICD-10 diagnosis codes for social determinants of health.







Social Determinants of Health ICD-10 Diagnoses — Examples:

- Z59 Problems related to housing and economic circumstances
 - Z59.0 homelessness
 - Z59.1 inadequate housing
 - Z59.4 lack of adequate food and safe drinking water
 - Z59.5 extreme poverty
 - Z59.6 low income
 - Z59.7 insufficient social insurance and welfare support
- Z60 Problems related to social environment
 - Z60.0 Problems with adjustment to life-cycle changes (i.e., retirement)
 - Z60.2 Problems related to living alone
 - Z60.4 Social exclusion and rejection







Exam

At Minimum

- Height
- Weight
- Body mass Index (BMI)
- Blood Pressure
- Vision & hearing (IPPE)
- Other as deemed necessary by provider

Special Focus

Consider performing screening exams:

- Pelvic and Breast exam for women
- Prostate screening for men









Detection Cognitive Impairment

At Minimum

- Direct observations by physican or non-physician practitioner (NPP)
- Concerns raised by patient, and caregivers or family members
- May use a brief cognitive assessment tool as a method for referral

Special Focus

The use of a cognitive screening tool is a screening rather than a diagnostic tool and is not billable as:

 99483 assessment and care planning for a patient with cognitive impairment







Depression Screening

At Minimum

- Direct observations by physican or non-physician practitioner (NPP)
- PHQ-9 or other screening tool
- Information by caregivers or family members



Special Focus

Symptoms of depression vary and may include:

- Sadness
- Low motivation
- Lack of energy
- Physical problems (more aches and pains)







Checklist of Screenings Due

At a minimum:

- Screenings due according to the NGS.Connex website
- Age-appropriate screenings based on:
 - Health Risk assessment
 - United States Preventive Services
 Task Force
 - Advisory Committee on Immunization Practices

Medicare's Preventive Services –

https://www.cms.gov/Medicare/Prevention/Prev

Special Focus

ntionGenInfo/medicare-preventive-

services/MPS-QuickReferenceChart-1.html

USPSTF

https://www.uspreventiveservicestaskforce.org/

Page/Name/tools-and-resources-for-better-

preventive-care

Advisory Committee Immunizations

https://www.cdc.gov/vaccines/acip/index.html







NGSConnex Checking Beneficiary Eligibility for AWVs and Screening Services

National Government Services' NGSConnex website lists information on when your Medicare Part B patient is due for preventive screenings.

https://connex.ngsmedicare.com/home/start.swe?SWECmd=Start&SWEH o=connex.ngsmedicare.com

Watch this short video to learn how to navigate this feature on NGSConnex.

https://youtu.be/5Qz4pNFxKUQ

This can be part of pre-visit planning.







AWV

Procedure Code	Description	Modifier	Next Eligibility D	Deductible Appli	Co-Insurance Applies
G0121	G0121 - COLO	TC	11/1/2017	No	No
G0104	G0104 - COLO	TC	11/1/2017	No	No
G0202	G0202 - SCREE	4	2/1/2013	No	No
G0439	G0439 - ANNU	26	1/1/2011	No	No
G0438	G0438 - ANNU	26	1/1/2011	Next eligib	ility date
G0101	G0101 - CERVI_	26	10/1/2009	No	No
76706	76706		7/1/2007	No	No
82270	82270 - BLOOD.		1/1/2007	No	No
83718	83718 - LIPOP		12/1/2006	No	No
84478	84478 - TRIGL		12/1/2006	No	No. [3]

Risk Factors and Interventions/ Recommendations

At Minimum

Identify risk factors including:

- Depression
- Substance use disorder
- Cognitive impairment

Identify:

Treatment options

Coding Tip: Assign all current ICD-10 diagnosis codes and update the problem list.

Special Focus

Furnish Advice and referral:

- Fall Prevention
- Nutrition
- Physical Activity
- Tobacco cessation
- Weight loss
- Cognitive assessment referral







Identify patients who may benefit from Chronic Care Management (CCM) services

CCM is for patients with 2 or more chronic conditions expected to last more than one year.

Chronic Care
Management Toolkit:
https://www.cms.gov/About-CMS/Agency-
https://www.cms.gov/About-CMS/Agency-
Information/OMH/Downloads/CCM-Toolkit-Updated-Combined-508.pdf

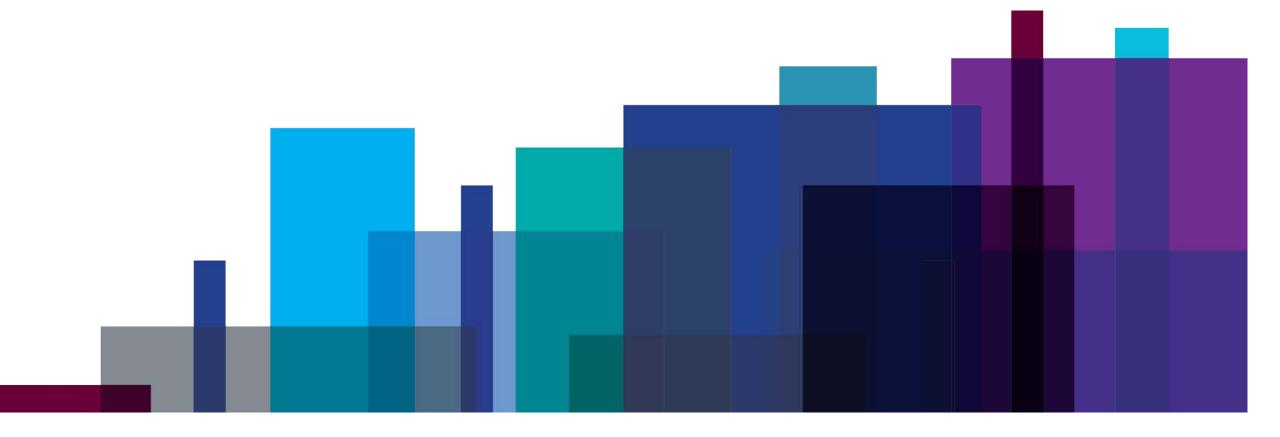




Ties in with PCMH Care Management and Support (CM)







AWV - Effective Workflow & Billing





An effective workflow begins with scheduling & pre-visit planning

- Train patient representatives to schedule Annual Wellness Visit (AWV) rather than a non-covered annual Complete Physical Exam (CPE).
- Send pre-visit packets or schedule pre-visit opportunities to address:
 - Updates in past, family & social health history; medications, providers
 - PHQ-9 depression screening
 - Health Risk Assessments (HRAs); fall risk, Activities of Daily Living (ADLs), home safety, elderly abuse screen, etc





Clinician Roles in AWV ~~ Team Work~~

Clinical Staff

- Pre-visit planning
 - Identify and schedule patients
 - Provide an AWV info packet
 - Create the preventive services due, and screening schedule for physicians
- Update history and medication list
- List all other current providers
- Perform screenings (i.e. Mini-Cog, PHQ-9)
- Perform vital signs, hearing & vision
- Provide Advanced Care Planning

Physician / NPPs

- Get to know your patient
- Review data entered by the nurse or care manager
- Order screenings and make referrals
- Furnish advice and counseling
- Review & discuss advanced care planning
- Address acute problems if necessary
- Assign all diagnoses & the create the treatment plan







What's billable?

Wellness Visits & Codes (RHC or FQHC G0468)

- ✓ IPPE (G0402)
- ✓ 1st AWV (G0438)
- ✓ Subsequent AWV (G0439)
- Pelvic & Breast exam (G0101) add a 25 modifier
 - Obtaining Pap Smear (Q0091) add a 25 modifier
- IPPE Baseline ECG; tracing & report (G0403) for those without heart disease
- Digital rectal exam (G0102) add a 25 modifier
- Depression screening (G0444) included in first two wellness visits then paid separately. Use a tool such as PHQ-9, add modifier 25
- Advanced Care Planning (99497) 1st 30 minutes document time (included in IPPE) then may be scheduled and billed separately, no deductible or co-insurance if part of an AWV (add modifier 33)
 - each additional 30 minutes (99498)







Advanced Care Planning Overview

- Voluntary ACP is a face-to-face service between a physician (or other qualified health care professional) and a patient discussing advance directives with or without completing relevant legal forms.
- There are no limits on the number of times you can report ACP for a given patient in a given time period. When billing the service multiple times for a given patient, document the change in the patient's health status and/or wishes regarding their end-of-life care.
- May be furnished separately or with an Annual Wellness Visit.
- No specific diagnosis is required; chronic conditions or well exam diagnosis





Advanced Care Planning Coding & Documentation

CPT Codes	Billing Code Descriptors
99497 16 to 45 minutes	Advance care planning including the explanation and discussion of advance directives such as standard forms (with completion of such forms, when performed), by the physician or other qualified health care professional; first 30 minutes, face-to-face with the patient, family member(s), and/or surrogate
99498 46 to 75 minutes	Advance care planning including the explanation and discussion of advance directives such as standard forms (with completion of such forms, when performed), by the physician or other qualified health care professional; each additional 30 minutes (List separately in addition to code for primary procedure)

Document content of conversation around ACP; mention any documents discussed or given and the time spent.







What about presenting problems?

Medicare encourages you to do what is right for your patient. If an acute / chronic condition is addressed:

- ✓ provide an office visit (99212 99214) add a 25 modifier
- Document the components of the E&M visit; history of present illness (HPI), review of systems (ROS), exam and diagnosis/ medical decision-making.







AWV Billing in the FQHC

- G0468 FQHC visit, IPPE or AWV
- IPPE and AWV Adjustment: The PPS payment rate will be adjusted by a factor of 1.3416 when a FQHC furnishes an IPPE or an Annual Wellness Visit (AWV) to a Medicare beneficiary. A FQHC that furnishes an IPPE or AWV would include all medical services in G0468.
- FQHCs would not bill G0466 or G0467 on the same day, unless there was a subsequent illness or injury that would qualify for additional payment, which the FQHC would attest to by submitting the claim with modifier 59.

Provider documentation is necessary for the addition of G0466 or G0467.







Does the reimbursement cover the work of a Wellness Visit?

G0402 IPPE \$176

G0438 1st AWV \$180

G0439 Subsequent AWV \$123

Approximate Rhode Island PFS 2019; reimbursement depends on your region and facility status https://www.cms.gov/apps/physician-fee-schedule/search/search-criteria.aspx

Being compensated for wellness visits and adjunct services along with satisfying quality measures is a *Win/Win*

Allow yourself the courtesy of enough time in the schedule to meet your patient's needs.







Patient Feedback

Patient Feedback

Yes, I have had a wellness visit. I go every year for routine wellness assessment where my doctor does the usual height, weight. blood pressure, pulse, and medication review. He checks my heart, lungs, skin for lesions, pulse in neck, eyes, ears, throat. He asks about my vaccination status and makes recommendations.

I am always shocked that there is no copay for my wellness visit. My doctor orders my routine annual blood work, and mammogram (...every 2 years).

~Kathy, PFAC member













Resources

Medicare Preventive Services Guide 2019

https://www.cms.gov/Medicare/Prevention/PrevntionGenInfo/medicare-preventive-services/MPS-QuickReferenceChart-1.html

AWV Chart 2018

https://www.cms.gov/Outreach-and-Education/Medicare-Learning-Network-MLN/MLNProducts/Downloads/AWV_Chart_ICN905706.pdf

IPPE Educational Tool 2018

https://www.cms.gov/Outreach-and-Education/Medicare-Learning-Network-MLN/MLNProducts/Downloads/MPS_QRI_IPPE001a.pdf

Opioid Roadmap

https://www.cms.gov/About-CMS/Agency-Information/Emergency/Downloads/Opioid-epidemic-roadmap.pdf

Chronic Care Management Tool Kit

https://www.cms.gov/About-CMS/Agency-Information/OMH/Downloads/CCM-Toolkit-Updated-Combined-508.pdf

Quality Payment Program Website

https://qpp.cms.gov





One practice's experience with Annual Wellness Visit implementation.

Claire Haynes, BSN, RN







First Steps

- Review Annual Wellness Visit requirements
- Seek provider buy-in
- Develop an Annual Wellness Visit Workflow (RN role vs Provider role)
 - Develop a pre-visit questionnaire & cover letter
 - Determine which materials to include in the pre-visit packet
 - Or schedule other pre-visit planning opportunities
- EMR create visit template for RN and provider documentation
- Determine screening exams to be used and who will perform
- Schedule patients provide MWV education to patients, family, and caregivers





The Visit

- RN documents updates in EMR prior to visit
- RN will add notes to Chief Complaint
- RN reviews pre-visit planning questionnaire with patient and updates Medicare Wellness Visit (MWV) template
- RN performs appropriate assessments
- RN documents in Preventative Wellness Plan
 - Preventative services
 - Immunizations
 - Provider reviews plan: risk factors, advice/recommendations, handouts and follow-up





Your turn - Questions?









Susan Whittaker, CPC, CPMA swhittaker@healthcentricadvisors.org Claire Haynes, BSN, RN ClaireH@thundermisthealth.org

This material was prepared by Healthcentric Advisors, the Medicare Quality Innovation Network-Quality Improvement Organization for New England, under contract with the Centers for Medicare & Medicaid Services (CMS), an agency of the U.S. Department of Health and Human Services. The contents presented do not necessarily reflect CMS policy. CMSMED12019031717



